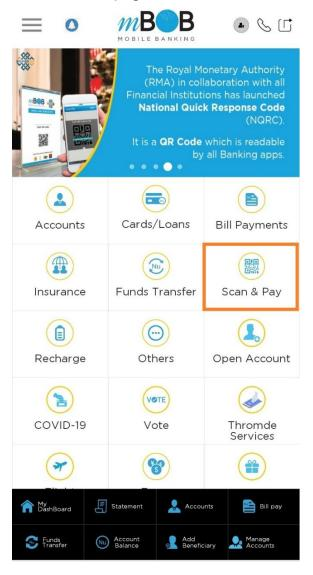
Steps to Use QR Code from MBOB

 Login to BOB's MBOB and click on Scan & Pay option



2. Scan the QR Code







Scan & Pay using all Banking apps!





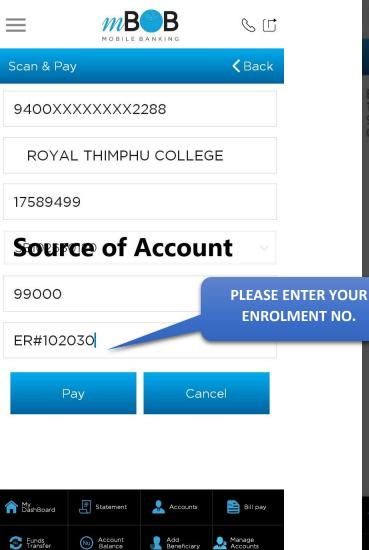




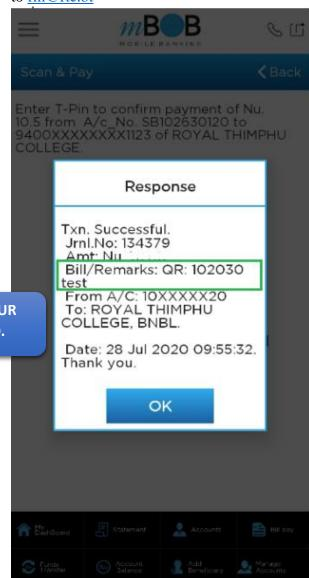
Enter Account Number

100917817

3. Once you Scan the **QR Code**, Select the source of Account and filled it up the required information's



4. Enter your T-Pin to confirm the payment. Thereafter, take the Screenshot and email to fin@rtc.bt



PLEASE ENTER YOUR ENROLMENT NUMBER CORRECTLY
FOR IDENTIFICATION OF YOUR TRANSACTION – IF WE
ARE ABLE TO TRACK YOUR ENROLMENT NUMBER AND
THE AMOUNT PAID IS CORRECT,
MONEY RECEIPT WILL BE ISSUED INSTANTLY